# 

### SIZE GUIDE

## TABLE OF CONTENTS



About Us		03
Activewear		
Short Sleeve Shirt		04
Long Sleeve Shirt		05
Polo		06
Hoodie		07
Slow-Pitch Sc	oftball	
Short Sleeve Shirt		09
Long Sleeve Shirt		10
Soccer		
Short Sleeve Shirt		11
Long Sleeve Shirt		12

### **Ultimate Frisbee**

Short Sleeve Shirt	13
Long Sleeve Shirt	14
Shorts	15

## ABOUT US

With advanced design technology, transparent pricing, and a diverse selection of quality fabrics, we bring unique benefits that truly make a difference to your team.

We're here to help you create quality teamwear that matches your team's brand image.

Start designing unique uniforms today.









### SHORT SLEEVE SHIRT

### **Junior Sizing**

POSITION	K4	К6	К8	K10	K12/2XS	K14/XS
1/2 Chest	36.5	39	41.5	44	46.5	49
Body Length	46.8	5 1.8	56.8	61.8	66.8	69.8
Shoulder Across	30.5	32.5	34.5	36.5	38.5	40.5

### **Adult Sizing**

POSITION	K14/XS	S	М	L	XL	2XL
1/2 Chest	49	51.5	54	56.5	59	61.5
Body Length	69.8	7 1.4	73	75.6	78.2	80.8
Shoulder Across	40.5	42.5	44.5	46.5	48.5	50.5

POSITION	3XL	4XL	5XL
1/2 Chest	64	66.5	69
Body Length	83.4	86	88.6
Shoulder Across	52.5	54.5	56.5



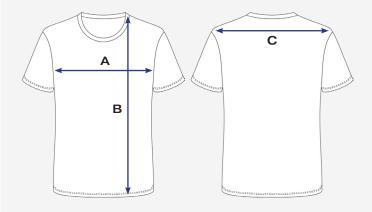
### **How to Measure Active Wear Short Sleeve Shirt**

#### All measurements are in cm.

To find the measurements right for you, place a garment on a flat surface and measure as marked on the diagram below.

1/2 Chest (A) measurements are taken **2cm** under arm.

Body Length (B) measurement is taken from the neck seam to the end of garment.



### **LONG SLEEVE SHIRT**

#### **Junior Sizing**

POSITION	K4	К6	К8	K10	K12	K14/2XS
1/2 Chest	34	36.5	39	41.5	44	46.5
Length from HSP	41.8	46.8	51.8	56.8	61.8	66.8
Shoulder Across	28.5	30.5	32.5	34.5	36.5	38.5

### **Adult Sizing**

POSITION	xs	S	М	L	XL
1/2 Chest	49	51.5	54	56.5	59
Length from HSP	69.8	7 1.4	73	75.6	78.2
Shoulder Across	40.5	42.5	44.5	46.5	48.5

POSITION	2XL	3XL	4XL	5XL
1/2 Chest	61.5	64	66.5	69
Length from HSP	80.8	83.4	86	88.6
Shoulder Across	50.5	52.5	54.5	56.5



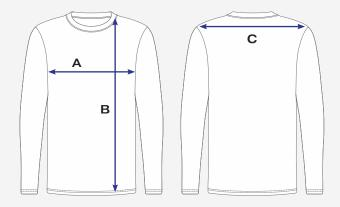
### **How to Measure Active Wear Long Sleeve Shirt**

#### All measurements are in cm.

To find the measurements right for you, place a garment on a flat surface and measure as marked on the diagram below.

1/2 Chest (A) measurements are taken **2cm** under arm.

Length from HSP (B) measurement is taken from the neck seam to the end of garment.



#### **POLO**

#### **Junior Sizing**

POSITION	ко	K2	K4	К6	К8	K10	K12
1/2 Chest Width	33	35	37	39	41	43	45
Front Body Length	45.5	49	52.5	56.5	59.5	61	63
Neck Width (Seam to Seam)	13.5	14	14.5	15	15.5	16	16.5

POSITION	K14	K16
1/2 Chest Width	47	49.5
Front Body Length	66	71
Neck Width (Seam to Seam)	17	17.5

### **Adult Sizing**

POSITION	xs	s	М	L	XL	2XL	3XL
1/2 Chest Width	52	54.5	57	59.5	62	64.5	67
Front Body Length	73	75	77	77	79	81	83
Neck Width (Seam to Seam)	18	18.5	19	19.5	20	20.5	21

POSITION	4XL	5XL	6XL	7XL	8XL	9XL
1/2 Chest Width	69.5	72	74.5	77	79.5	82
Front Body Length	85	87	89	89	89	89
Neck Width (Seam to Seam)	21.5	22	22.5	23	23.5	24



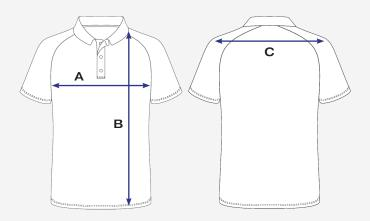
### **How to Measure Active Wear Polo**

#### All measurements are in cm.

To find the measurements right for you, place a garment on a flat surface and measure as marked on the diagram below.

1/2 Chest Width (A) measurements are taken **2cm** under arm.

Front Body Length (B) measurement is taken from the neck seam to the end of garment.



#### HOODIE

### **Junior Sizing**

POSITION	K4	К6	К8	K10	K12	K14	K16
Chest Width 1/2	36	39	42	45	48	51	54
Body Length	46	50	54	58	62	66	68
Shoulder Width	33.5	35	36.5	38	40	42	44

### **Adult Sizing**

POSITION	L6	L8	L10	L12	L14	L16
Chest Width 1/2	45.5	48	50.5	53	55.5	58
Body Length	63	64	65	67	69	71
Shoulder Width	37	39	41	43	45	47

POSITION	L18	L20	L22	L24	L26
Chest Width 1/2	60.5	63	65.5	68	70.5
Body Length	72	73	74	75	76
Shoulder Width	49	51	53	55	57



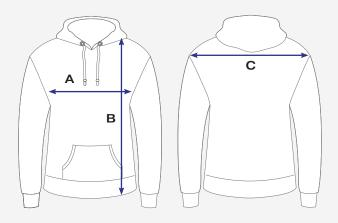
### **How to Measure Active Wear Hoodie**

#### All measurements are in cm.

To find the measurements right for you, place a garment on a flat surface and measure as marked on the diagram below.

1/2 Chest (A) measurements are taken **2cm** under arm.

Body Length (B) measurement is taken from the neck seam to the end of garment.



#### HOODIE

#### **Adult Sizing**

POSITION	2XS	xs	S	М	L	XL
Chest Width 1/2	50.5	53	55.5	58	60.5	63
Body Length	68	70	72	74	76	78
Shoulder Width	42	44	46	48	50	52

POSITION	2XL	ЗXL	4XL	5XL	6XL	7XL
Chest Width 1/2	65.5	68	70.5	73	75.5	78
Body Length	80	82	84	86	88	90
Shoulder Width	54	56	58	60	62	64

POSITION	8XL	9XL	10XL
Chest Width 1/2	80.5	83	85.5
Body Length	90	90	90
Shoulder Width	66	68	70



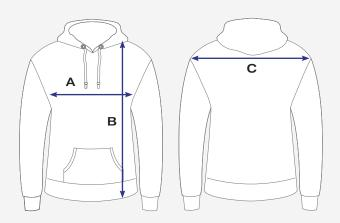
### **How to Measure Active Wear Hoodie**

#### All measurements are in cm.

To find the measurements right for you, place a garment on a flat surface and measure as marked on the diagram below.

1/2 Chest (A) measurements are taken **2cm** under arm.

Body Length (B) measurement is taken from the neck seam to the end of garment.



### **SLOW-PITCH SOFTBALL**

#### SHORT SLEEVE SHIRT

POSITION	xs	s	М	L	XL
1/2 Chest	20	21	22	23	24.5
Length from HSP	28	28.75	29.5	30.25	31
Shoulder Across	16.75	17.5	18.25	19	19.75

POSITION	2XL	3XL	4XL	5XL
1/2 Chest	25	26	27	28
Length from HSP	31.75	32.5	33.25	34
Shoulder Across	20.5	21.25	22	22.75

## **EDGY**

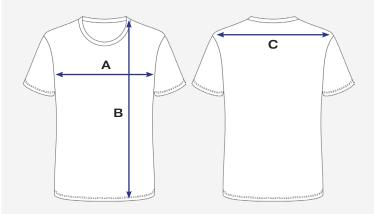
### **How to Measure Slow-Pitch Softball Short Sleeve Shirt**

#### All measurements are in inches.

To find the measurements right for you, place a garment on a flat surface and measure as marked on the diagram below.

1/2 Chest (A) measurements are taken **2cm** under arm.

Length from HSP (B) measurement is taken from the neck seam to the end of garment.



### SLOW-PITCH SOFTBALL

### **LONG SLEEVE SHIRT**

POSITION	xs	S	М	L	XL
1/2 Chest	20.5	21.5	22.5	23.5	24.5
Length from HSP	28	28.75	29.5	30.25	31
Shoulder Across	16.75	17.5	18.25	19	19.75

POSITION	2XL	ЗXL	4XL	5XL
1/2 Chest	25.5	26.5	27.5	28.5
Length from HSP	31.75	32.5	33.25	34
Shoulder Across	20.5	21.25	22	22.75

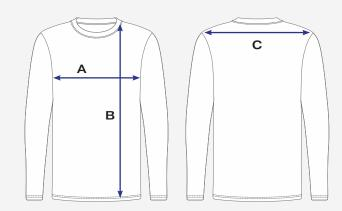
### **How to Measure Slow-Pitch Softball Long Sleeve Shirt**

#### All measurements are in inches.

To find the measurements right for you, place a garment on a flat surface and measure as marked on the diagram below.

1/2 Chest (A) measurements are taken **2cm** under arm.

Length from HSP (B) measurement is taken from the neck seam to the end of garment.





### SOCCER

### **SHORT SLEEVE SHIRT**

#### **Junior Sizing**

POSITION	K6/XSJ	K8/SJ	K10/MJ	K12/LJ	K14/XLJ
Chest Width 1/2	37	39	42	45	48
Body Length	53	57	60	63	66
Shoulder Width	31	33.5	36	38.5	41

### **Adult Sizing**

POSITION	S	М	L	XL
1/2 Chest	51	54	57	60
Body Length	72	74	76	78
Shoulder Width	45	47.5	50	52.5

POSITION	2XL	3XL	4XL	5XL
1/2 Chest	64	68	72	76
Body Length	80	84	85	86
Shoulder Width	55	59.5	62	64.5



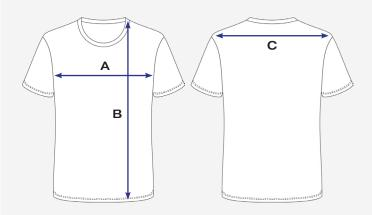
### **How to Measure Soccer Short Sleeve Shirt**

#### All measurements are in cm.

To find the measurements right for you, place a garment on a flat surface and measure as marked on the diagram below.

Chest Width 1/2 (A) measurements are taken **2cm** under arm.

Body Length (B) measurement is taken from the neck seam to the end of garment.



### SOCCER

### **LONG SLEEVE SHIRT**

### **Junior Sizing**

POSITION	K6/XSJ	K8/SJ	K10/MJ	K12/LJ	K14/XLJ
Chest Width 1/2	37	39	42	45	48
Body Length	53	57	60	63	66
Shoulder Width	31	33.5	36	38.5	41

### **Adult Sizing**

POSITION	S	М	L	XL
1/2 Chest	51	54	57	60
Body Length	72	74	76	78
Shoulder Width	45	47.5	50	52.5

POSITION	2XL	3XL	4XL	5XL
1/2 Chest	64	68	72	76
Body Length	80	84	85	86
Shoulder Width	55	59.5	62	64.5



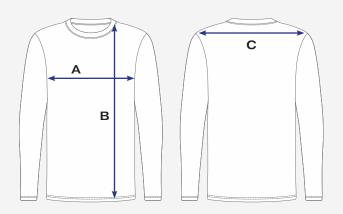
### **How to Measure Soccer Long Sleeve Shirt**

#### All measurements are in cm.

To find the measurements right for you, place a garment on a flat surface and measure as marked on the diagram below.

Chest Width 1/2 (A) measurements are taken **2cm** under arm.

Body Length (B) measurement is taken from the neck seam to the end of garment.



#### SINGLET

#### Adult Sizing - Men's Fit

POSITION	xs	S	М	L	XL	2XL
Chest Width 1/2	48.5	5 1.5	54	56.5	59	61.5
Body Length	71	73	75	77	77	79
Shoulder Width	28	29	30	31	32	33

POSITION	3XL	4XL	5XL	6XL	7XL
Chest Width 1/2	64.5	67	69.5	72	74.5
Body Length	81	83	85	87	87
Shoulder Width	34	35	36	37	38

### EDGY SPORE

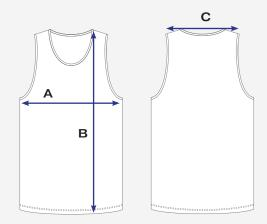
### **How to Measure Ultimate Frisbee Singlet**

#### All measurements are in cm.

To find the measurements right for you, place a garment on a flat surface and measure as marked on the diagram below.

1/2 Chest (A) measurements are taken **2cm** under arm.

Body Length (B) measurement is taken from the neck seam to the end of garment.



#### SINGLET

#### **Junior Sizing**

POSITION	ко	K2	K4	К6	К8	K10
Chest Width 1/2	27	29.5	32	34.5	37	39.5
Body Length	37	41	45	49	53	57
Shoulder Width	17.5	19	20.5	22	23.5	25

POSITION	K12	K14
Chest Width 1/2	42.5	45.5
Body Length	61	65
Shoulder Width	26	27

#### Adult Sizing - Women's Fit

POSITION	L2	L4	L6	L8	L10	L12
Chest Width 1/2	34.5	37	39.5	42	44.5	47
Body Length	51	53	55	57	59	61
Shoulder Width	28	29	30	31	32	33

POSITION	L14	L16	L18	L20
Chest Width 1/2	49.5	52	54.5	57
Body Length	63	65	67	69
Shoulder Width	34	35	36	37



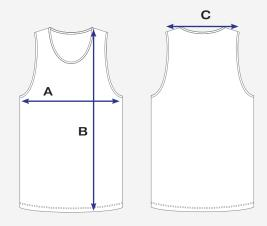
### **How to Measure Ultimate Frisbee Singlet**

#### All measurements are in cm.

To find the measurements right for you, place a garment on a flat surface and measure as marked on the diagram below.

1/2 Chest (A) measurements are taken **2cm** under arm.

Body Length (B) measurement is taken from the neck seam to the end of garment.



### **SHORT SLEEVE SHIRT**

### **Junior Sizing**

POSITION	K4	К6	K8	K10	K12/2XS
1/2 Chest	36.5	39	41.5	44	46.5
Body Length	46.8	51.8	56.8	61.8	66.8
1/2 Hem	34.5	37	39.5	42	44.5

### **Adult Sizing**

POSITION	xs	S	М	L	XL
1/2 Chest	49	5 1.5	54	58.5	61
Body Length	69.8	7 1.4	73	75.6	77.2
1/2 Hem	47	49.5	52	56.5	59

POSITION	2XL	ЗXL	4XL	5XL
1/2 Chest	63.5	66	68.5	71
Body Length	78.8	80.4	82	83.6
1/2 Hem	61.5	64	66.5	69



### **How to Measure Ultimate Frisbee Short Sleeve Shirt**

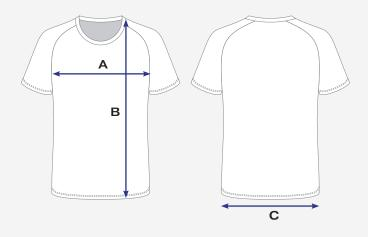
#### All measurements are in cm.

To find the measurements right for you, place a garment on a flat surface and measure as marked on the diagram below.

1/2 Chest (A) measurements are taken **2cm** under arm.

Body Length (B) measurement is taken from the neck seam to the end of garment.

1/2 Hem (C) measurement is taken from one bottom hem to the other.



### **LONG SLEEVE SHIRT**

#### **Junior Sizing**

POSITION	K4	К6	К8	K10	K12/2XS
1/2 Chest	36.5	39	41.5	44	46.5
Body Length	46.8	51.8	56.8	61.8	66.8
1/2 Hem	34.5	37	39.5	42	44.5

#### **Adult Sizing**

POSITION	xs	S	М	L	XL
1/2 Chest	49	5 1.5	54	58.5	61
Body Length	69.8	7 1.4	73	75.6	77.2
1/2 Hem	47	49.5	52	56.5	59

POSITION	2XL	ЗXL	4XL	5XL
1/2 Chest	63.5	66	68.5	71
Body Length	78.8	80.4	82	83.6
1/2 Hem	61.5	64	66.5	69



### **How to Measure Ultimate Frisbee Long Sleeve Shirt**

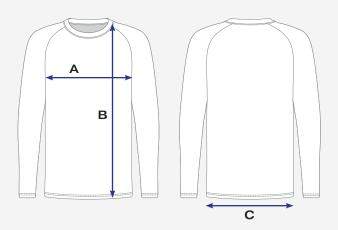
#### All measurements are in cm.

To find the measurements right for you, place a garment on a flat surface and measure as marked on the diagram below.

1/2 Chest (A) measurements are taken **2cm** under arm.

Body Length (B) measurement is taken from the neck seam to the end of garment.

1/2 Hem (C) measurement is taken from one bottom hem to the other.



### **SHORTS**

### One sizing guide for shorts across all categories

POSITION	K4	K6	К8
Waist Width 1/2	27	29	31
Hip Width 1/2	39	41	43
Outseam Length	31	33	35

POSITION	K10	K12	K14
Waist Width 1/2	32	33	34
Hip Width 1/2	44	47	48
Outseam Length	37	39	41

### **EDGY** SPORE

### **How to Measure Shorts**

#### All measurements are in cm.

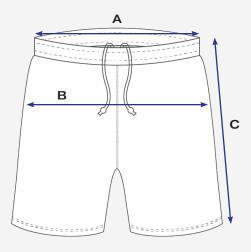
To find the measurements right for you, place a garment on a flat surface and measure as marked on the diagram below.

Waist Width 1/2 (A) are measured around the narrowest part of the waist.

Hip Width 1/2 (B) are measured around the fullest part of the hips.

Outseam Length (C) are measured from the top of the waistband to the bottom of the pant leg.

\*Outseam Length add 1"



### **BUCKET HAT**

SIZE	S	М	L	XL
Inner Perimeter	57	59	61	63

### **How to Measure Bucket Hat**

#### All measurements are in cm.

To find the measurements right for you, place a garment on a flat surface and measure as marked on the diagram below.

Inner Parameter (A) is measured by placing a measuring tape inside the hat, following the inner band all the way around.

